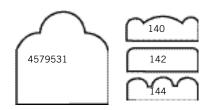
Standard Shelf Edge/Screen Moldings

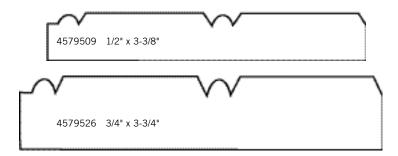
When used as a Shelf Edge, it gives a highly decorative edge to wooden shelves or does a fine job of covering the exposed edges of plywood. Used as Screen Molding, it is intended to cover the tacks or staples that hold in the screen material. Profiles shown at approximately 100% of actual size. Note that #4579531 can be easily trimmed down to reduce the thickness.



Profile Order No.

	3/4" x 3/4"	1-up	# 4579531
WP140	1/4" x 3/4"	1-up / 2-up / 3-up / 4-up	# 4571400 / 02 / 03 / 04
WP142	1/4" x 3/4"	1-up / 2-up / 3-up / 4-up	# 4571420 / 22 / 23 / 24
WP144	1/4" x 3/4"	1-up / 2-up / 3-up / 4-up	# 4571440 / 42 / 43 / 44

Wainscot Molding



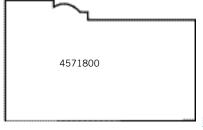
Wainscot molding is very popular in remodeling projects or new construction because of the warmth it imparts to a room. After installation, cap off your new wainscot with your choice of cap moldings. Available in two different sizes to suit your needs. Each shown at approx. 100% of actual size.

Louver Molding

Many of our customers are making wooden shutters for high-end homes built in the southern states. This new pattern will allow you to accurately produce wooden slats so you can make your own. The top knife cuts the profile, and the bottom knife will cut a groove channel to be used as your lower guide for milling. Finished slat size measures 5/8" x 2-1/2". Shown at at approximately 100% of actual size.

Profile Order No.
Top Knife # 4579514-T
Bottom Knife # 4579514-P
2-Piece Set # 4579514-S

Brick Molding



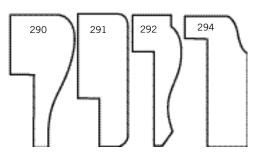
A thick molding providing a surface for brick or other siding to butt against. This design allows a brick molding up to 2" wide \times 1-1/4" thick to be produced. Profiles shown at approximately 100% of actual size.

<u>Dimensions</u>
2" x 1-1/4"

Order No.
4571800

Wainscot & Plycap Moldings

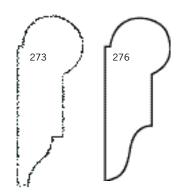
These multipurpose moldings can be used in numerous ways. You can use them to trim the upper edge or top of a wainscot or to cover the unsightly edges of plywood. When attached to the edge of plywood, you can easily make beautiful shelving. Profiles shown at approximately 100% of actual size.



Profile Order No.

WP290	11/16" x	1-3/8"	# 4572900
WP291	9/16" x	1-3/8"	# 4572910
WP292	9/16" x	1-3/8"	# 4572920
WP294	11/16" x	1-3/8"	# 4572940

Standard Picture Moldings



This profile is used to support hooks for picture frames. Installed around the perimeter of a room approximately 1-1/2" below the ceiling line. Profiles shown at approximately 100% of actual size.

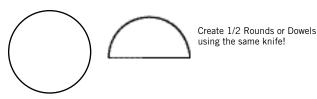
 Profile
 Order No.

 WP273
 11/16" x 1-3/4" # 4570273

 WP276
 11/16" x 1-3/4" # 4570276

Half Round/Dowel Moldings

This half circle molding profile is often used as a screen molding, bead molding, shelf edging or a panel molding. By running the half molding twice through your planer/molder, you will also be able to create full round dowels in the most popular sizes.



Dia. & Cut Qty.	Order No.	Dia. & Cut Qty.	Order No.
1/2" Dia. 2-up	# 4574012	3/4" Dia. 2-up	# 4574032
1/2" Dia. 3-up	# 4574013	3/4" Dia. 3-up	# 4574033
1/2" Dia. 4-up	# 4574014	3/4" Dia. 4-up	# 4574034
1/2" Dia. 5-up	# 4574015	7/8" Dia. 2-up	# 4574042
5/8" Dia. 2-up	# 4574022	7/8" Dia. 3-up	# 4574043
5/8" Dia. 3-up	# 4574023	7/8" Dia. 4-up	# 4574044
5/8" Dia. 4-up	# 4574024	1" Dia. 2-up	# 4574152
5/8" Dia. 5-up	# 4574025	1-1/2" Dia. 2-up	# 4574062
		1-3/8" Dia. 2-up	# 4574052
		1-3/8" Dia. 3-up	# 4574053